
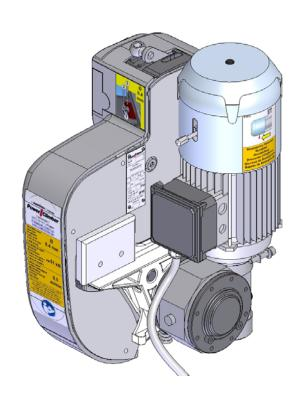


Titan TRACTION HOIST





Standard features

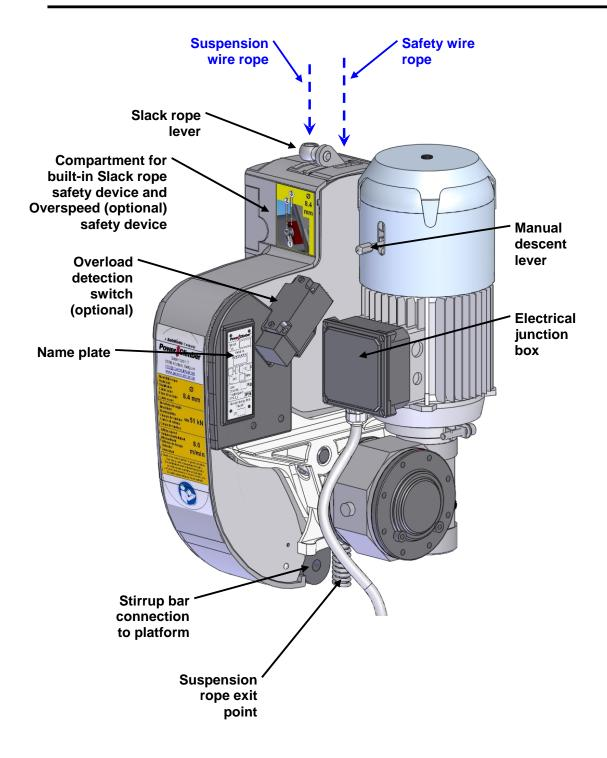
- Self-reeving traction hoist
- Load dependant traction system
- Built-in Slack rope safety device
- Electro-mechanical service brake
- 'No Power' emergency descent system
- Climbing speed: 8.5 m/min.
- Self weight: 36 kg
- Safety rope and suspension cable: Ø8.4 mm (56 kN)

Model	Electric Motor	Capacity	Current	
			Running	Starting
TITAN 403-PI	Three phase-400V-50Hz-0.74 kW	400 kg	2.5 A	7.5 A
TITAN 503-PI	Three phase-400V-50Hz-0.75kW	500 kg	2.5 A	7.5 A
TITAN 703-PI	Three phase-400V-50Hz-1.0kW	700 kg	2.5 A	7.5 A

Options:

- Additional overspeed safety device (to add to existing slack rope safety device)
- Overload detection device





Ref.: 38136-01	Issue Date: 01-March-2007		
POWER CLIMBER bvba Tel: +32-3-451.05.00 Fax: +32-3-451.05.01 E-mail: Info@PowerClimber.be	POWER CLIMBER ASIA Ltd. Tel: +852-2310.2855 Fax: +852-2745.0755 E-mail: Infopcal@PowerClimber.com.hk		
Website: www.PowerClimber.be			